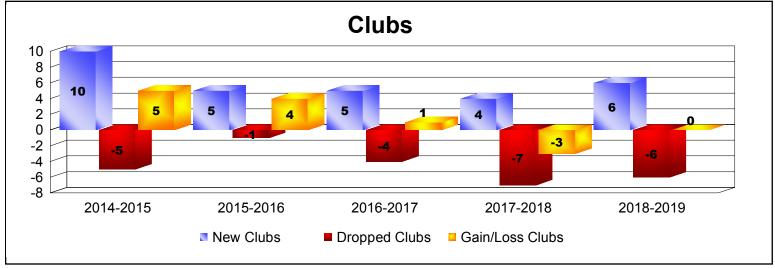
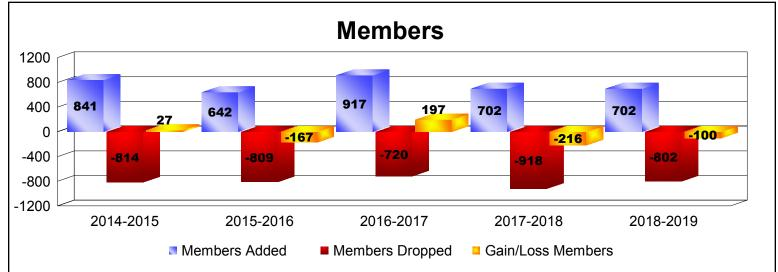
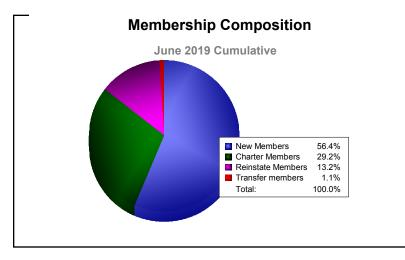
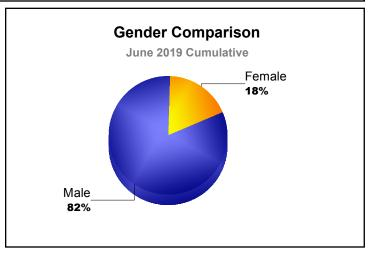
District 324B4 As of June 2019 Cumulative

Year	New Clubs	Dropped Clubs	Gain/ Loss Clubs	New Members	Charter Members	Reinstate Members	Transfer Members	Total Member Added	Total Members Dropped	Gain/ Loss Members
2014-2015	10	-5	5	526	283	26	6	841	-814	27
2015-2016	5	-1	4	423	165	49	5	642	-809	-167
2016-2017	5	-4	1	632	205	69	11	917	-720	197
2017-2018	4	-7	-3	425	167	101	9	702	-918	-216
2018-2019	6	-6	0	396	205	93	8	702	-802	-100
Average	6	-5	1	480	205	68	8	761	-813	-52









MBR0065 Page 1 of 1 10/3/2019 3:09:01PM